Parameter identification of solar module model using a metaheuristic technique

Hachana Oussama & Hemsas Kamel Eddine Dept. Electrotechnique, LAS Setif 1 University Setif, Algeria oussamahachana@yahoo.fr Drif Mahmoud Dept. Electronic M'sila University M'sila, Algeria Giuseppe Marco Tina Dept. di Ingegneria Elettrica, Elettronica e Informatica Catania University Catania, Italy

Abstract—In fact that the meaningful parameters of photovoltaic (PV) module model are of major importance, they could lead to carry out a monitoring tool, so the extraction method should be accurate and quick in the same time. Due to the nonlinear and implicit nature of the circuit equivalent PV module model it is preferable to use a good optimization method; in this paper we opt for a metaheuristic based parameter identification method inspired from Artificial Bee Colony (ABC) and Differential Evolutionary (DE). The proposed method is compared with other optimization methods and then is validated with a real measured data under different meteorological conditions of several PV modules.

Keywords-parameter extraction; metaheuristic technique; one diode model; Differential Evolutionary.

I. INTRODUCTION

Recently, photovoltaic (PV) market has experienced prominent growth, due to the political support and reduction of the costs production, and other factors which make the return on PV system investment more interesting. Thus, photovoltaic energy technologies can be a significant candidate to sub for fossil fuels in the future due to the following advantages and others; installation cashess, no pollution and no required maintenance over long periods.

Single (one) and double (two) dio is based equivalent circuit model are the more used for modeling the physical behavior of PV module under different outdoor conditions [1-3], also Bishop's model is unconspecially in the case of non uniform (shading) condition by including the bypass diode effect in PV module 14. Therefore, using Lambert W function to render the implicit nature of the PV module model explicit is promised by several researchers [5, 6].

Performing a service extraction technique to identify the

Performing a strong extraction technique to identify the unknown PV sective parameters can lead to accomplish a monitoring (o). In this context, based on the data given by the monitoriner in Standard Test Condition (STC; 25°C of PV celetter perature and 1000 W/M² of incident irradiance) or the value of the relative current and voltage in maximum power point (MPP), there are a propositions to extract the unknown parameters analytically [7], but the effectiveness of this techniques are heavily related to the current and voltage values in MPP (if they are not precise the analytical technique cannot get a feasible solution) [8].

Also, based on Newton-Raphson or Levenberg-Marquardt algorithms, numerical techniques are used for the PV module parameters extraction [9], they depend deeply on the initial parameters values other conditions (such as convexity and differentiability).

While, due to their property to handle the nonlinear problems meta-heuristic algorithms are useful for the parameter extraction of 7 module such as Genetic Algorithm (GA) [10], Particle Swarm Optimization (PSO) [11], Artificial Bee Swarm Optimization (ABSO) [12], Differential Evolution (DE) [3] Harmony Search (HS) [13] and Pattern Secret (PS) [14], Bird Mating Optimizer (BMO) [15]

In this paper, we propose a metaheuristic technique inspired art Artificial Bee Colony (ABC) [16] and based on DE [3] to extract the unknown parameters of PV module models (one and double diode model). The results will be compared with other extraction methods in terms of their elative errors efficiency. Then, to confirm the accuracy of the proposed method, it is validated by means of real measurement of the voltage-current (V-I) characteristics of several PV module manufacturing technologies under different level of PV cells temperature and incident irradiance.

The paper is organized as follows: section II reviews the modeling practice of the PV module, section III presents the parameter extraction algorithm. Finally section IV and V draws the discussion results and the conclusion respectively.

I. CIRCUIT BASED PHOTOVOLTAIC MODEL

Several propositions have been developed for modeling the PV generator behavior under different operating conditions. Nevertheless, two models are essentially used in practice; called relatively to the representative number of diode.

A. One diode model

$$I = I_{ph} - I_0 \cdot \left(e^{\frac{V - I \cdot R_s}{n \cdot V_{th}}} - 1 \right) - \frac{V - I \cdot R_s}{R_{sh}}. \tag{1}$$

This model is the most common representation of the PV cells behavior formulated as Eq. (1), and its corresponding equivalent circuit is shown in "Fig. 1", characterized by five unknown parameters I_{ph} (photo-generated current), R_s

ICNCRE '13 ISBN : 978-81-925233-8-5 www.edlib.asdf.res.in

(Series resistor), R_{sh} (Shunt resistor), n (ideality factor) and I₀ (reverse saturation current).

While, V_{th} (thermal module voltage = N_s*k*T/q , T (cells temperature in Kelvin), k (Boltzman's constant = $1.381*10^{-23}$ J/K), N_s (PV cell number in series), q (electron charge = $1.602\ 10^{-19}$ C), and G (incident irradiance on solar cells) represent the known parameters.

Figure 1. One diode circuit based model.

B. Double diode model

Double (two) diode model is specified by adding other diode in parallel to the first one to include the recombination losses effect in the space-charge as described in "Fig. 2". It translates more the physical behaviour of the PV module and it is characterized by seven unknown parameters (I_{ph} , R_s , R_{sh} , I_{01} , I_{02} , n_1 , n_2), formulated as Eq. (2).

$$I = I_{ph} - I_{01} \cdot \left(e^{\frac{V - I \cdot R_s}{n_1 \cdot V_{th}}} - 1\right) - I_{02} \cdot \left(e^{\frac{V - I \cdot R_s}{n_2 \cdot V_{th}}} - 1\right) - \frac{V - I \cdot R_s}{R_{sh}} \cdot \mathcal{O}$$

$$\text{Figure 2.} \quad \text{Double diode circuit based model}$$

$$C. \quad \text{Objective function}$$

The extracted parameters values depend on the objective function opted for that, in the literature the meaningful objective functions proposed are based on the difference between the measured current and the calculated one with the extracted parameters expressed either on RMSE (root mean square error) [3, 11, 12, 15] or MAE (mean absolute error) [14]. In this paper we proceed to use the RMSE

expressed in Eq. (3). Where, $f(\theta, I_c, V_c)$ is identified with Eq. (4) for the one diode model and with Eq. (5) for the double diode model.

$$OF = \sqrt{\frac{1}{M} \sum_{m}^{M} f(\theta, I_c, V_c)^2}$$
 (3)

$$f(\theta, I_c, V_c) = I_c - (I_{ph} - I_0) \cdot \left(e^{\frac{V_c - I_c \cdot R_s}{n \cdot V_{sh}}} - 1\right) - \frac{V_c - I_c \cdot R_s}{V_{sh}} \cdot (4)$$

$$f(\theta, I_c, V_c) = I_c - (I_{ph} - I_{01} \cdot \left(e^{\frac{V_c - I_c \cdot R_s}{n_1 \cdot V_{th}}} - 1\right) - I_{02} \cdot \left(e^{\frac{V_c - I_c}{R_s}}\right) - \frac{V_c - I_c \cdot R_s}{R_{sh}}) \cdot (5)$$

Where, θ = [I_{ph}, I₀, R_s, P_{sh}, n] represents the unknown parameters in the case of ne chode model and θ = [I_{ph}, I₀₁, I₀₂, R_s, R_{sh}, n₁, n₂] for the double diode model.

The ideal value of F (Objective function) is 0, however due to the electrical size and measurement errors, it cannot be resettled, but it will be minimized as much as possible.

PARAMETER EXTRACTION METHOD

d extract the unknown parameters of PV module model he one diode model or the two diode model) we opt a metaheuristic technique inspired from the foraging chavior of a bee swarm to find the optimal honey sources. Where, the search strategy and the information exchange between the bees are based on DE mutation strategy, with Ddimensional honey sources, each honey source is considered as a position. When the bees return from the source navigation, they share their report in relation to the quantity of the discovered sources, where the best source is that one with biggest quantity of honey. Then, they are classified according to the sources discovered into two groups, namely, leaders and scouts, the leaders are placed in the first half of the swarm, in this case, the swarm leaders are those with smallest objective function. Based on the report of the leader bees, the scout bees abandon their sources and try to discover other honey sources with a good quantity. The best quantity means the smallest objective function; this technique is called AB-DE.

A. Initialization procedure

In order to begin the optimization process with j_{max} maximum number of iteration (generation) an initial population NI is set, the population elements are called bees, their honey sources are specified as possible solutions with D-dimensional source vectors. Where, D is the number of the unknown parameters according to the chosen PV module model. Then, to cover all the search space and to reduce the wrong solutions simultaneously, we use the following steps:

Step1: generate a random individual vector $B_{a,i}$ under the search range $[X_{min}, X_{max}]$ for the i^{th} individual index with Eq (6). Where, a is the dimension index form 1 to D.

Step2: generate the opposite individual vectors $B_{b,in}$ for the i^{th} individual index with Eq (7).

Step3: evaluate the corresponding objective functions (OF).

Step4: rank the individual vectors according to their OF and select the best from them like the initial population B_i

$$B_{a,in} = X_{min} + rn (X_{max} - X_{min}).$$
 (6)

$$B_{a,io} = X_{min} + (X_{max} - B_{a,i}).$$
 (7)

Where, rn is a random number between 0 and 1.

B. Search strategy

After the initialization procedure, inspired from DE, the search strategy of the i^{th} bee is assured by Eq. (8). Where, Mu_i , is the mutation report which is based on the reports of the other bees.

$$Mu_i = B_g + Qk_i \cdot (B_{h1} - B_{h2}) + Qk_i \cdot (B_{h3} - B_{h4}).$$
 (8)

Where, h_1 , h_2 , h_3 and h_4 are indices of bees from the swarm different from i. While, B_{h1} , B_{h2} , B_{h3} and B_{h4} are their corresponding honey sources. Qk_i is a random number between -1 and 1. B_g is the best honey source already found by all the bees. Then, The mutation report will be evaluated against the best honey source found by the corresponding i^{th} bee.

Role assignment

The role of each bee (leader or scout) will be adjusted based on the probability factor, calculated using Eq. (9), the bees with smallest probability factors are considered as leaders, while the rest of swarm as scouts

$$P_{i} = F(B_{i}) \sum_{i=1}^{n} F(B_{i}). \tag{9}$$

Where, P_i is the probability factor, B_i is the honey source (position) reached by the i^{th} bee and $F(B_i)$ is the objective function of the corresponding bee.

C. Exchange report

After the role assignment of each bee the leaders chair their reports with the scouts to converge to the best honey source, the exchange report is assured by the uniform strategy.

Until the stop criteria are met, B_g is considered as the global optimum (the optimal parameters). The flowchart of the proposed algorithm is shown in "Fig. 3".

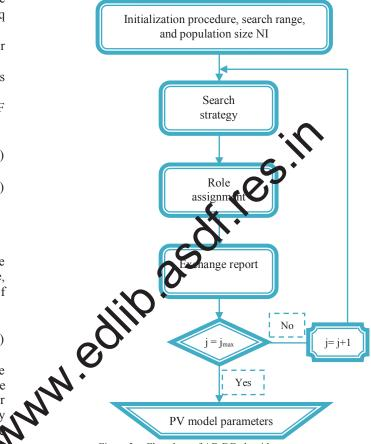


Figure 3. Flowchart of AB-DE algorithm.

TABLE I. COMPARISON OF SEVERAL PARAMETER EXTRATION METHODES USING ONE DIODE MODEL

PS ref. [14]	Ref.[17]	Ref.[18]	AB-DE		
1.0313	1.0318	1.0339	1.03181		
3.1756	3.2875	3.0760	0.32773		
1.2053	1.2057	1.2030	1.20611		
0.0014	0.0018	0.0018	1/845.249		
48.2889	48.4500	48.1862	1.3437*36		
0.0118	0.7805	0.6130	2.4266e-3		
	1.0313 3.1756 1.2053 0.0014 48.2889	1.0313 1.0318 3.1756 3.2875 1.2053 1.2057 0.0014 0.0018 48.2889 48.4500	1.0313 1.0318 1.0339 3.1756 3.2875 3.0760 1.2053 1.2057 1.2030 0.0014 0.0018 0.0018 48.2889 48.4500 48.1862		

III. RESULTS AND DISCUSSION

The extraction algorithm is implemented using Matlab code and it was validated in two steps:

- Firstly, by using the V-I characteristic taken from [17]. Then, the results are compared with other methods as it is shown in table (1).
- Secondly, by using the measured V-I characteristic of four types of PV module. Where, "Module 1": SG Mono GF245F monocrystalline with 60 series PV cell, "Module 2": PHOTOWATT 1650

polycrystalline with 72 series PV cell, "Module 3": SILIKEN SLK60P6 polycrystalline with 60 series PV cell, "Module 4": SOLARFUN monocrystalline with 60 series PV cell, applied with the same AB-DE parameters (number of iteration $j_{max}=250$, population size NI = 60) and the same search range

The following relatively large search ranges for the PV modules have been chosen: $R_s = [1e\text{-}3, 5]$, $R_{sh} = [10, 1e5]$, $I_{ph} = [0, I_{ph0} * 3]$, I_0 , I_{01} , $I_{02} = [1e\text{-}12, 1e\text{-}4]$, $I_{02} = [1e\text{-}12, 1e\text{-}4]$, $I_{02} = [1e\text{-}12, 1e\text{-}4]$, $I_{01} = [1e\text{-}12, 1e\text{-}4]$, $I_{02} = [1e\text{-}12, 1e\text{-}4]$, $I_{01} = [1e\text{-}12, 1e\text{-}4]$, $I_{02} = [1e\text{-}12, 1e\text{-}4]$, $I_$

$$I_{ph0} = \left(\frac{G}{G_0} + \alpha_{I_{SC}} \cdot (T - T_0)\right) \cdot I_{phSTC}. \tag{10}$$

Where, $\alpha_{I_{SC}}=0.039\,[1/K]$ that is the short circuit current temperature coefficient, T (K) represents the cells temperature, $T_0=298.15~K,~G~(W/m^2)$ is the incident irradiance on PV cells and $G_0=1000~W/m^2$.

In Table II, is shown in two tests (V-I curves) taken under different meteorological conditions from Module 2. So we can deduce that either using one or two diode model we get approximately the same results, but relatively two diode model need more computational time even than one diode model as it shown in "Fig. 4". Therefore, we can limit to use one diode model to get a sufficient result with less computational time

TABLE II. PARAMETER EXTRATION UNDER SEVERAL TEMPLATURE (KELVIN) AND IRRADIANCE (W/m²) BY ONE DIODE AND DOUBLE DIODE MODEL.

	T = 304.2, G = 526		T = 29.3, G = 844	
Item	One diode model	Double diode model	Ove diode model	Double diode model
$I_{ph}(A)$	2.7967	2.7966	4.4.32	4.4632
$I_0(\mu A)$	0.92349	8	1.7790	
$I_{01}(\mu A)$		002		1.7790
$I_{02}(\mu A)$		19156		2.4537
$R_{s}\!(\Omega)$	0.5236	0.5236	0.4970	0.4907
$R_{\text{sh}}(\Omega)$	210 1007	216.3176	170.4101	170.4102
n	.4537		1.5407	
		1.4535		1.5407
n ₂		3.9781		3.9874
RMSE	0.0088	0.0088	0.0109	0.0109

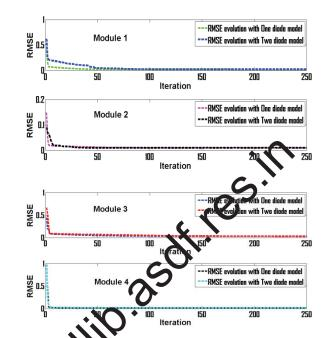


Figure 4. RNOS explution with One and Two diode models of the PV modules.

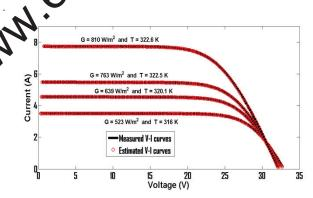


Figure 5. Examples of curves estimated using AB-DE algorithm of Module 1.

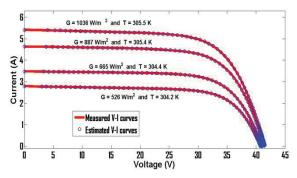


Figure 6. Examples of curves estimated using AB-DE algorithm of Module?

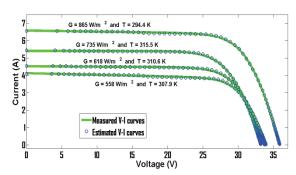


Figure 7. Examples of curves estimated using AB-DE algorithm of Module3.

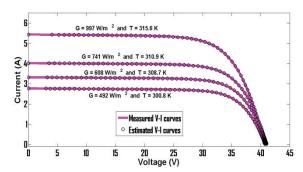


Figure 8. Examples of curves estimated using AB-DE algorithm of Module4.

The "Figs. 5, 6, 7 and 8" show same examples of estimated V-I curves using one diode model under different PV cell temperature and irradiance.

IV. CONCLUSION

In this paper, we have applied a proposed retaleuristic algorithm to extract the electrical parameters of PV module model.

The proposed algorithm presents a significant accuracy when it is compared with other to imques taken from literature under the same conditions

Among the advantages of the proposed algorithm, the easiness implementation of general proposed PV module models, of different technologies and manufacturers, and the rapidity of converging to the global optimum under relatively a large parameters search range.

Finally, the recent show that this algorithm could be used to extract the electrical parameters of PV module with a significant accuracy on line and to perform a monitoring tool.

REFERENCES

- M. G. Villalva and J. R. Gazoli, "Comprehensive approach to modeling and simulation of photovoltaic arrays", IEEE Trans. on Power Electronics, Vol. 24, No. 1, 2009, pp. 1198–1208.
- [2] E. Q. B. Macabebe, C. J. Sheppard and E. E. van Dyk, "Parameter extraction from I–V characteristics of PV devices", Solar Energy, Vol. 85, 2011, pp. 12–18.

- [3] K. Ishaque, Z. Salam, S. Mekhilef, A. Shamsudin, "Parameter extraction of solar photovoltaic modules using penalty based differential evolution", Applied Energy, Vol. 99, 2012, pp. 297–308.
- [4] J. W. Bishop, "Computer Simulation of the effects of electrical mismatches in photovoltaic cell interconnection circuit", Solar Cells, Vol. 25, 1988, pp.73-89.
- [5] F. Ghani, M. Duke, J. Carson, "Numerical calculation of series and shunt resistance of a photovoltaic cell using the Lambert W-function: Experimental evaluation", Solar Energy, Vol. 87, 2013, pp. 246–253.
- [6] J.D. Bastidas, E. Franco, G. Petrone, C.A. Ramos-Paja, G. Spagnuolo, "A model of photovoltaic fields in matching conditions featuring an improved calculation speed", Electric Power Systems Research, Vol. 96, 2013, pp. 81–90.
- [7] Chouder, S. Silvestre, N. Sadaoui, L Rahmad, "Modeling and simulation of a grid connected PV system based on the evaluation of main PV module parameters", Simulation Proceeding Practice and Theory, Vol. 20, 2012, pp. 46–58.
- [8] G. M. Tina, C. Ventura, "Evaluation and Validation of an Electrical Model of Photovoltaic Module and on Manufacturer Measures", 4th International Conference in Justainability in Energy and Buildings, Stockholm, Swed in Explember 2012, pp 3-5.
- [9] K. Bouzidi, M. Chegaa, Douhemadou, "Solar cells parameters evaluation considering the sories and shunt resistance", Solar Energy Materials & Solar Cells, Vol. 91, 2007, pp.1647–1651.
- [10] Zagrouba, A. Sallani, M. Bouaicha, M. Ksouri, "Identification of PV solar cells and modules parameters using the genetic algorithms: Application to maximum power extraction", Solar Energy, Vol. 84, 2010, pp. 350–366.
- [11] M. Y. X. Wang, Y. Xu, "Parameter extraction of solar cells using particle swarm optimization", Journal of Applied Physics, Vol. 105, pp. 094502–094508.
- Askarzadeh, A. Rezazadeh, "Artificial bee swarm optimization algorithm for parameters identification of solar cell models", Applied Energy, Vol. 102, 2013, pp. 943–949.
- [13] A. Askarzadeh, A. Rezazadeh, "Parameter identification for solar cell models using harmony search-based algorithms", Solar Energy, Vol. 86, 2012, pp. 3241–3249.
- [14] M.F. AlHajri, K.M. El-Naggar, M.R. AlRashidi, A.K. Al-Othman, "Optimal extraction of solar cell parameters using pattern search", Renewable Energy, Vol. 44, 2012, pp. 238-245.
- [15] A. Askarzadeh, A. Rezazadeh, "Extraction of maximum power point in solar cells using bird mating optimizer-based parameters identification approach", Solar Energy, Vol. 90, 2013, pp. 123–133.
- [16] D.Karaboga, "An Idea Based on Honey Bee Swarm for Numerical Optimization", Technical Report-TR06, Erciyes University, Engineering Faculty, Computer Engineering Department. 2005.
- [17] T. Easwarakhanthan, J. Bottin, I. Bouhouch, C. Boutrit, "Nonlinear minimization algorithm for determining the solar cell parameters with microcomputers", Sol Energy, Vol. 4, 1986, pp. 1–12.
- [18] Bouzidi K, Chegaar M, Nehaoua N. "New method to extract the parameters of solar cells from their illuminated I-V curve," 4th International Conference on Computer Integrated Manufacturing, Setif, Algeria, Nov.2007.